7TH THAI BELGIAN BUSINESS FORUM

THINK RESILIENCE THINK THAILAND

Thailand's Post Covid-19 Investment & Economic Outlook

by Matthijs van den Broek, Further East Consult

ASEAN COVID-19 Update (March 2021)

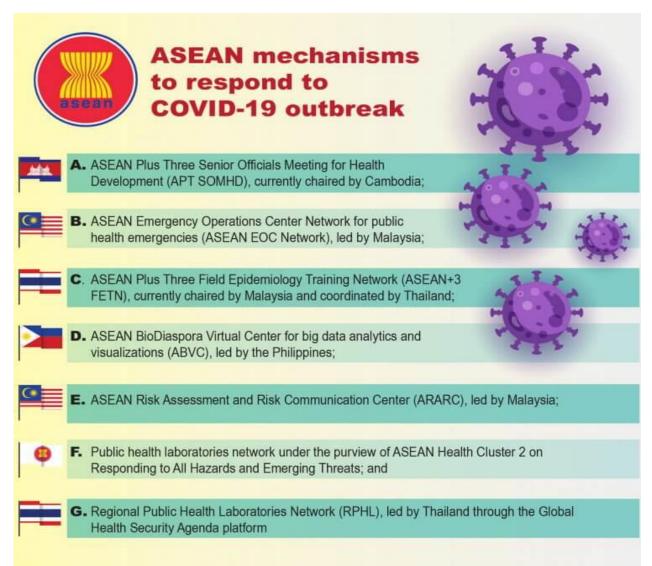


	Total Cases	New Cases	Total Deaths	New Deaths	Total Recovered	Active Cases
Indonesia	1,492,002	+4,461	40,364	+198	1,327,121	124,517
Philippines 🧯	712,442	+9,595	13,159	+10	581,161	118,122
Malaysia 🧯	340,642	+1,199	1,251	+2	325,182	14,209
Myanmar 🇧	3 142,359	+19	3,206	+1	131,786	7,367
Singapore	60,288	+23	30	ο	60,103	155
Thailand 🧲	28,657	+80	93	+1	27,136	1,428
Vietnam	2,586	+5	35	0	2,265	282
Cambodia 🧕	2,157	+189	9	+1	1,132	1,025
Brunei 🖷	206	ο	3	0	188	15
Lao PDR	49	0	0	0	45	4
ASEAN 🤅	2,781,388	+15,571	58,150	+213	2,456,119	267,124

*Source: WHO et. al. as at 7:00PM GMT +8 dated 27 March 2021.

*New Cases and New Deaths refer to figures reported since our last update.

ASEAN's response to COVID-19 virus (1)



JP/Swi Handono

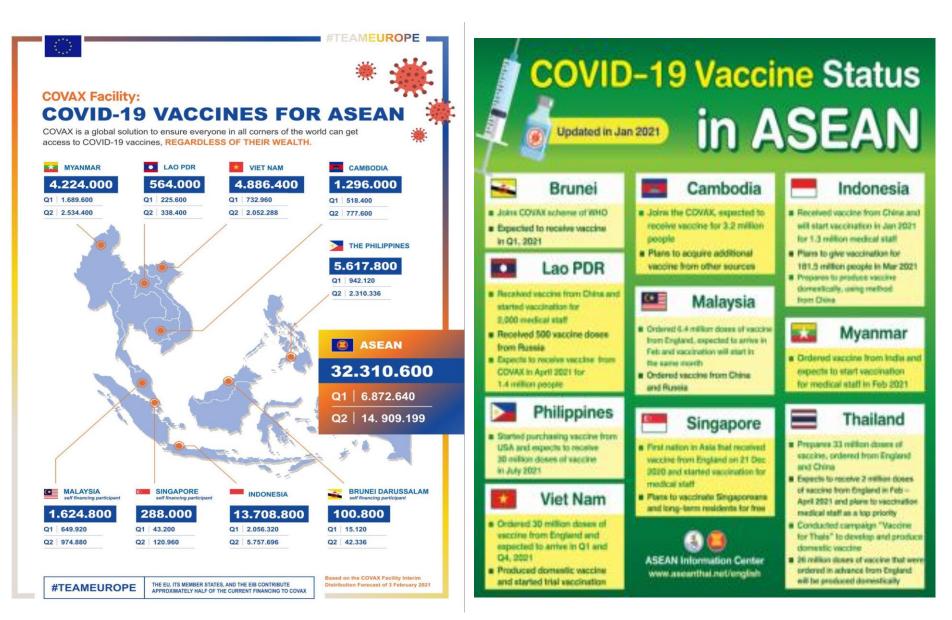
ASEAN's response to COVID-19 virus (2)

COVID-19 STIMULUS PACKAGES IN ASEAN



Country	Health	Infrastructure	Cash transfer	SME	Food aid	Tax break	Wage subsidies	Financing loans	Stimulus package budget
Indonesia	Ø		Ø	0	0	\bigcirc		0	2.5% of GDP
Vietnam		\bigcirc	\bigcirc			\bigcirc			US\$3.76 billion
Myanmar	0			\bigcirc		\bigcirc		0	US\$70 million
Brunei			\bigcirc	\bigcirc				0	6% of GDP
Philippines	\bigcirc		\bigcirc	\bigcirc					6% of GDP
Singapore			\bigcirc			0	0	\bigcirc	12% of GDP
Thailand	Ø	0	0	0			0	0	10% of GDP
Cambodia	0			0		\bigcirc		0	6% of GDP
Lao PDR	\bigcirc					\bigcirc			1% of GDP

ASEAN vaccination campaign



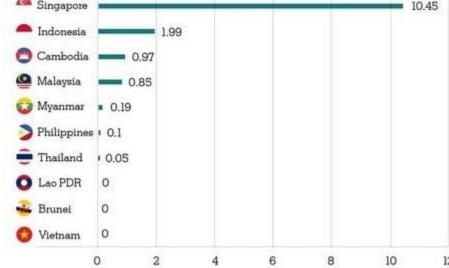
10 Singapore 10.45 Indonesia 1.99 Cambodia 0.97 Malaysia 0.85 0 😡 Myanmar 🔹 0.19 Philippines # 0.1 Thailand 10.05 O Lao PDR 0 0 Brunei 0 Vietnam 0 2 4 6 8 10 12

*Source: Our World in Data *March 2021

Vaccination campaign underway, in Thailand and the region !

PHUKET TOURISM SANDBOX The unstoppable mission to save 9 Phuket & Thailand 20 Angsana Convention Jungceylon Department Phuket Orchi long Hospital

466,587 / 933,174 Populations Dose Vaccine Centers Medical Teams 400 Medical Personals 1st Dose 30 days. Start April 15th. 2nd Dose 30 days. Start May 15th.



Cumulative COVID-19 Vaccination Doses

Administered Per 100 People In ASEAN

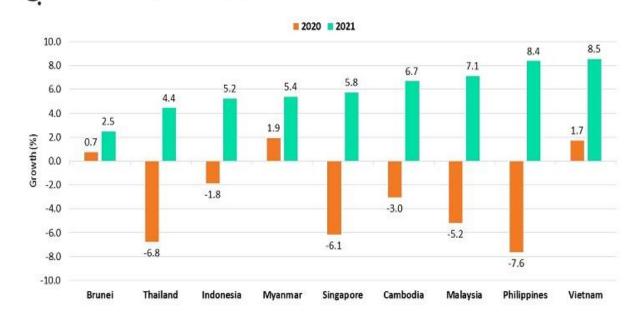
Post-COVID-19: Reviving the Economy

- (Business) travel bubbles (within (Southeast) Asia and with Australia /New Zealand first)
- 1st of July (Corona passport) ?!



Post-COVID-19: Reviving the Economy (2)

- GDP growth restored in 2021-2022
- Full economic recovery completed by 2022



Real GDP growth (%) forecast for 2021 in ASEAN economies

Source: GlobalData Business Fundamentals

🛈 GlobalData.

Thailand in post-COVID era



13 industries will expand after the pandemic, namely medical and healthcare devices, pharmaceutical, information and communication technology, pulp and paper, sugar, air-conditioning and cooling systems, food, electricity generating, chemical, rubber products, plastic, printing and packaging and aluminium product.

Thailand back on track



- Resumes gateway/hub role in Greater Mekong Subregion (GMS)
- Further benefits from "China-plus-one" or "instead-of-China" policy